



BRONX MODULAR LOUNGE



BRONX MODULAR LOUNGE



With a touch of New York grit and enticing curves, the Bronx confidently offers big city sophistication and enduring style. It begins in its bones, where powder coated steel framing elevates the piece. Clean lines are accentuated by a slimline back profile bolstered by deep cushioning. Tufted seats provide luxe support and add refined texture.

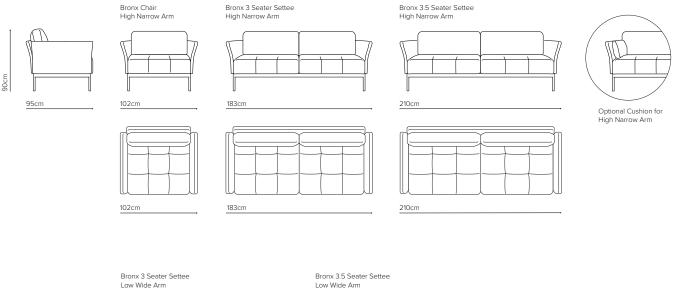
Like most enduring designs, the simplicity of this modular suite is deceptive. Hours of thought and effort have gone into the uniquely refined profile and upholstery. It's resulted in a piece perfect for those who appreciate a little luxury and a lot of comfort. Available in a variety of sizes and a range of fabrics and metal finishes, the Bronx also offers either fully horizontal lounging or relaxed reclining against tilted seat backs.

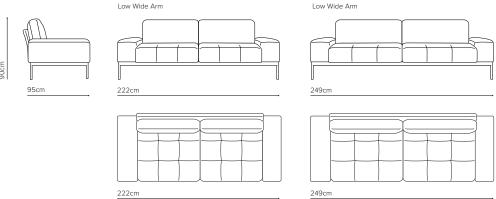
DIMENSIONS (CM	WIDTH	DEPTH	HEIGHT
3 Seater Settee	183*/222**	95	90
3.5 Seater Settee	210*/249**	95	90
End Unit Twin (LH/RH Arm)	175*/194**	95	90
End Unit Single (LH/RH Arm)	93*/112**	95	90
Straight Twin Chaise (LH/RH Chaise)	221	95	90
Straight Single Chaise (LH/RH Chaise)	139	95	90
Straight Twin	166	95	90
Straight Single	83	95	90
Chair High Narrow Arms	102	95	90
Corner Unit	95	95	90
Seat height			44
Side Arm Cushion (Optional with narrow arm)	50	27	5

High narrow arm* Low wide arm**



BRONX MODULAR LOUNGE SETTEES

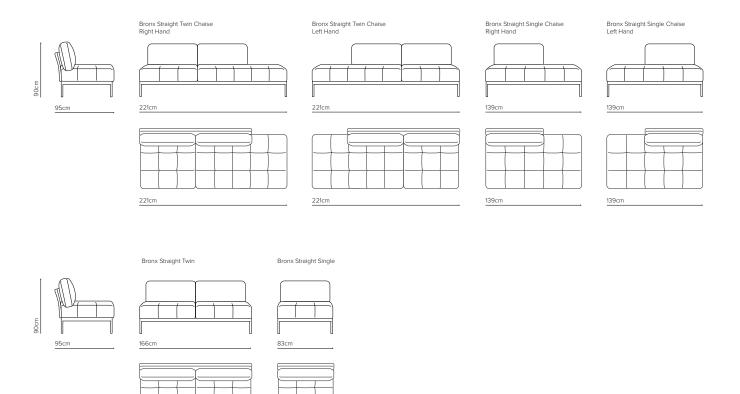








BRONX MODULAR LOUNGE MODULAR





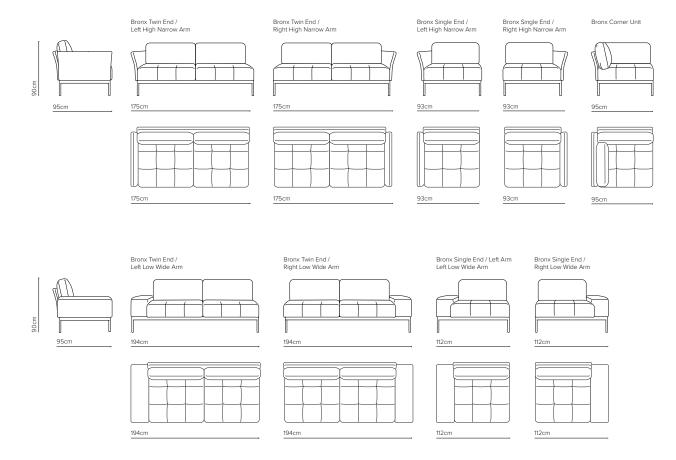
83cm



166cm



BRONX MODULAR LOUNGE MODULAR









BRONX MODULAR LOUNGE COMPOSITIONS

